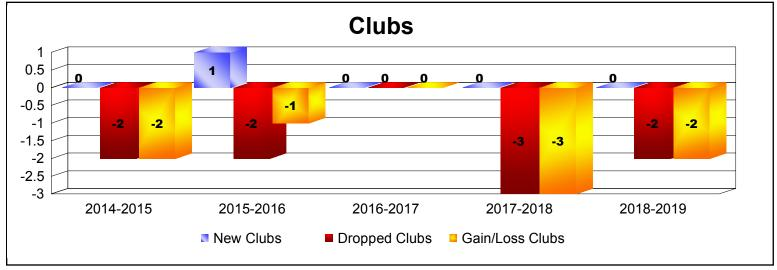
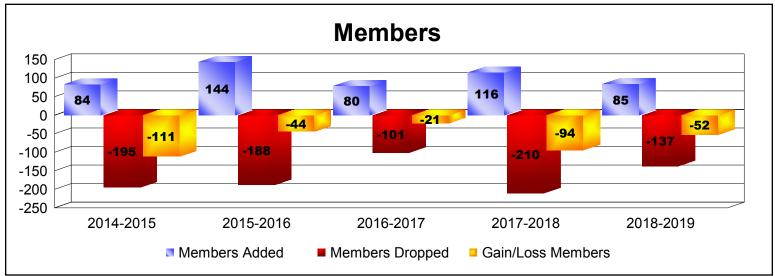
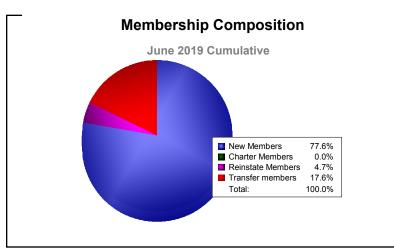
District 14 P

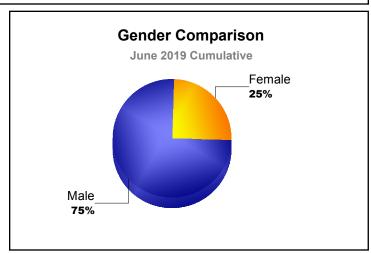
As of June 2019 Cumulative

Year	New Clubs	Dropped Clubs	Gain/ Loss Clubs	New Members	Charter Members	Reinstate Members	Transfer Members	Total Member Added	Total Members Dropped	Gain/ Loss Members
2014-2015	0	-2	-2	65	0	2	17	84	-195	-111
2015-2016	1	-2	-1	99	43	0	2	144	-188	-44
2016-2017	0	0	0	68	0	2	10	80	-101	-21
2017-2018	0	-3	-3	90	4	8	14	116	-210	-94
2018-2019	0	-2	-2	66	0	4	15	85	-137	-52
Average	0	-2	-2	78	9	3	12	102	-166	-64









MBR0065 Page 1 of 1 10/3/2019 3:06:56PM